
Goodnight Gorilla Activities



This set of preschool activities was created by <u>HappyandBlessedHome.com</u>

Visit HappyandBlessedHome.com for free printables and crafts for preschoolers, encouragement for moms, as well as great ideas for ways to have fun together as a family.

This pack includes printable zoo animals that can be turned into puppets and zoo animal puzzles based upon the book "Goodnight Gorilla."








Family Faces



HappyandBlessedHome.com
Sesame Street Party

Follow this link to: <u>Subscribe to HappyandBlessedHome.com</u> and receive free activities for young children and fabulous ideas for family fun every week! Follow text links to these fun posts.

<u>Letter B</u> <u>Letter C</u>



Letter D



FREE Montessori Planning Charts



Circle Time Printables







About the creator: Monica is a blogger at HappyandBlessedHome.com. Her passion is to be an encouragement to moms and she publishes free printables and crafts for preschoolers, devotionals for moms, and ideas for having fun together as a family.

If you enjoy these printables, you should visit HappyandBlessedHome.com. There you'll find:

- * free games and crafts for preschoolers,
- * free printables for teaching preschoolers,
- * encouraging posts for moms, and
- * great ideas for ways to have fun together as a family

Terms of Use: This printable package was created by HappyandBlessedHome.com. This package is intended for private/personal use only. It is not intended for commercial use and should not be hosted on another blog or website other than HappyandBlessedHome.com. If you like this printable set, you can link to the blog page where this was posted but do not link directly to this pdf file (where you are at now). Thank you for your support! Copyright © 2014 Happy and Blessed Home. All rights reserved.

Zoo Animal Puppets & Puzzles

HappyandBlessedHome.com



<u>Directions</u>: This printable set was created to help animate the stories your child loves with puppets.

There are seven animals including:

Gorilla Giraffe Lion

Elephant Hyena Armadillo Mouse


Activities: Grown-ups can help the child assemble the puppets.


Use yarn, string, pom-poms or other "furry" embellishments for animals' fur. You can add "google" eyes for the eyes. Use puffy paint, finger-paints, colored sand, or other art supplies to add texture.

You can use the puppets to tell stories or you can use them in song, such as "Old McDonald had a Farm." They can be used as a teaching tool – tell your child about the sounds each animal makes, where it lives and what food it likes to eat.


These puppet pieces are designed to be used with standard brown bag lunch sacks that measure 10 5/8 x 5 1/8 x 3 1/8 inches.

Have fun creating storytelling puppets with your little-one(s).
















Easy to assemble puppet. Just paste the face/head and body onto the bottom of the brown paper sack so that when you move the "mouth" of the sack it looks as though the puppet is talking. Feel feel free to embellish as desired.

